

CUT & FINISH ORDER FORM

Order Date: Due Date: Order No.: ____

Contact:

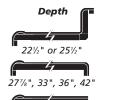
Company Name:

Ship To Address: P.O. #:

Credit Card: Check: City/Zip: Cash:

Phone: Fax: Will Call: Delivery:

NEWPORT No-Drip Edge



28", 34", 42", 46"

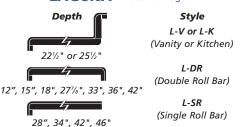
Style N-V or N-K

(Vanity or Kitchen)

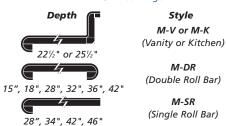
N-DR (Double Roll Bar)

N-SR (Single Roll Bar)

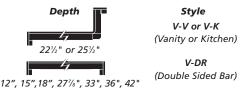
LAGUNA Waterfall Edge



MALIBU 180° Edge







7	V-SR
28", 34", 42", 46"	(Single Sided Bar)

	(1) antity	(2) Style	(3) Drop Edge	(4) Backsplash from Top of Deck	(5) Countertop Depth		(7) How is the Right Side Finished? (See Accessories Below)	(8) Countertop Length	(9) Laminate Color Number		(11) Is the sink measured from the Left or Right Side?		(13) *Sink Size
2	2	N-K	11/4"	Standard	251/2"	RE	FC	831/2"	132	90	Left	41 ³ / ₄ "	33"x22" s/s

NOTE: Columns 1-10 must be completed before we can process order.

Additional Accessories and Comments:



ACCESSORIES (When Ordering Accessories Please Do The Following)

= Add 3/4" to cabinet length to allow for build down Full Cap (FC)

Appliance Cap (AC) = Fits flush to cabinet - does not require any additional length

End Splash (ES) = End splash is 3/4" thick, so subtract 3/4" from overall length of countertop

Miter Cut (MC) = Add 1/4" for scribe to overall length

Raw Edge (RE) = Unfinished end

Note: Non-standard Specifications, Factory Specials & Premium Color Finishes require 8 ft. minimum billing and additional upcharges apply.

LAGREE that the information that I have provided is correct. I understand there are **NO RETURNS** and that if I do not have my countertop picked up or delivered within **TWO WEEKS** after being produced, my countertop will be disposed of, and **NO REFUNDS** will be issued.